

Phenological, morphological, and pomological characterizations of three promising plum and apricot natural hybrids

Yasamin SHAMSOLSHOARA¹, Seied Mehdi MIRI^{1,*}, Rahim GHARESHEIKHBAYAT², Mohiedin PIRKHEZRI², Daryoush DAVOODI³

1. Department of Horticulture, Karaj Branch, Islamic Azad University, Karaj, Iran.
2. Temperate Fruits Research Center, Horticultural Science Research Institute, Agricultural Research, Education and Extension Organization (AREEO), Karaj, Iran.

3. Department of Nanotechnology, Agricultural Biotechnology Research Institute of Iran (ABRII), Karaj, Iran.
*Corresponding author's email: Email: smmiri@kiau.ac.ir; Tel: +98 9128067630

(Manuscript received 21 June 2021; Accepted 21 October 2021; Online published 31 October 2021)

ABSTRACT: Iran has a rich genetic diversity of *Prunus* spp. This study was conducted to evaluate the phenological, morphological, pomological and sensorial traits on three natural plum and apricot hybrids including *P. armeniaca* × *P. salicina* (Bavanat) and *P. cerasifera* × *P. armeniaca* (Shiraz and Shahriar) during 2018–2020. According to UPOV (International Union for the Protection of New Varieties of Plants) descriptor, all hybrids were characterized by medium growth vigor and a bearing type of spurs and long shoots. Fruit skin color ranged from purple to dark red with the predominant skin color being red. The beginning of the flowering period was affected by year and temperature, however they were classified as very early-flowering genotypes. The highest fruit weight, fruit dimensions and total soluble solids/titratable acidity ratio (TSS/TA) were found in Bavanat. The principal component analysis revealed that the most important fruit characters, including yield, fruit dimensions, fruit flesh fresh weight, fruit weight/stone weight, TSS, TA, TSS/TA and pH were the most effective traits for differentiating the studied genotypes. Shahriar had the highest panel test scores and was more attractive for consumers. Its fruits were sourer and smaller than the two other genotypes while it had the highest yield, fruit number and antioxidant activity. According to genotype-by-trait (GT) biplot analysis, Shiraz was closer to the ideal genotype. However, each of these three genotypes, due to their fruit-bearing capacity and specific traits, are interesting as valuable genetic resources for breeding programs to improve plum or apricot pomological traits coordinated to yield performance.

KEY WORDS: Fruit quality, GT-biplot, panel test, phenology, pomology, Prunus, P. armeniaca, P. cerasifera, P. salicina.

INTRODUCTION

The genus *Prunus* (from the family Rosaceae), known as stone fruits, has about 430 species (Burgos et al., 2007; Vicente et al., 2011). According to classification of Prunus by Rehder (1940), which is widely accepted, it consists of five subgenera including Amygdalus (almonds and peaches), Prunus (plums and apricots), Cerasus (sweet and sour cherries), Laurocerasus (bay-cherries) and Padus (bird cherries) (Gharaghani et al., 2017). The most important commercial species including peach and nectarine (P. persica L.), plum (P. domestica L., P. salicina Lindl., P. cerasifera Ehrh.), cherry (P. avium L., P. cerasus L.), apricot (P. armeniaca L.) and almond (P. dulcis (Miller) D. A. Webb.) have originated in Europe, western and central Asia and China, and have spread naturally across temperate regions (Burgos et al., 2007; Faust et al., 2011; Vicente et al., 2011). Iran is also one of the centers of the origin and diversity of *Prunus* spp. and one of the largest producers of plums and apricots in the world (Burgos et al., 2007; Gharaghani et al., 2017). P. domestica L., P. spinosa L., P. divaricate Ledeb., P. cerasifera Ehrh., P. bilireina Andre., P. dasycarpa Ehrh., P. armeniaca L., and P. mandshurica Koehne are the most important species and hybrids of *Prunus* subgenus

in Iran (Gharaghani et al., 2017). Many wild species, cultivars, and genotypes of stone fruits are important genetic resources in Iran so that there are about 75 cultivars of plum and prune native to Iran, and a considerable genetic diversity can be found for these species to breed new varieties or rootstocks as the requirements of market demands or growers (Gharaghani et al., 2017; Martínez-Gómez et al., 2003).

Breeding research in plums and apricots has focused mainly on searching for highly productive cultivars adapted to diverse biotic and/or abiotic stresses (such as resistance to pests and diseases, tolerance to poor soils, cold hardiness and torelarnce to spring frost), reduced tree size for high-density orchards, or improved fruit quality and storage capability (Burgos et al., 2007; Ham, 2009; Milošević and Milošević, 2018). Despite over 6000 plum cultivars from 19-40 species that were used for fresh market and processing, there is still a need to produce new cultivars (Milošević and Milošević, 2018). The ability to use germplasm from related Prunus species has enhanced the options for improving the commercial Prunus trees (Cici and Van Acker, 2010). Hybridization is considered an important evolutionary process or breeding method that can increase plant diversity and contribute to achieving genotypes with new traits (Baek et al., 2018;



Soltis and Soltis, 2009; Szymajda et al., 2015). Interspecific hybrids are important in *Prunus* breeding (Hartmann and Neumüller, 2009; Szymajda et al., 2015; Yaman and Uzun, 2020). Interspecific hybridization of the genus *Prunus*- such as Marianna, an interspecific hybrid of P. cerasifera \times P. munsoniana- are commonly used for the breeding of rootstocks, while it is relatively little for scion improvement (Hartmann and Neumüller, 2009). Interspecific hybridisations allow the transfer of desired traits in one Prunus species to another one. For example, the cold hardiness of P. cerasifera and P. americana could be incorporated to P. salicina and P. domestica, or high content of anthocyanins and phenolic compounds of P. cerasifera and P. salicina seems to be promising in improving the nutritional value of other Prunus species (Fanning et al., 2014; Hartmann and Neumüller, 2009; Wang et al., 2012). Due to many morphological, anatomical, and physiological barriers, such as genetic incompatibility or the different number of chromosomes that prevent fertilization and embryo formation, it is difficult to obtain Prunus interspecific hybrids (Burgos et al., 2007; Okie and Hancock, 2008; Szymajda et al., 2015). However, several natural and artificial *Prunus* interspecific hybrids, such as plumcot (apricot × European plum), aprium (plumcot × apricot), pluot (plumcot × plum), and tanasgol (apricot × plum), have been reported many of which have been introduced as new fruits or a parent in breeding programs (Das et al., 2011; Gharaghani *et al.*, 2017; Okie and Hancock, 2008).

This research aimed to investigate some genotypes belonging to the natural hybrids of Japanese or cherry plums (*P. salicina* and *P. cerasifera*, respectively) and apricot (*P. armeniaca*) based on phenological, morphological, and pomological characteristics to introduce superior genotypes and determine the best traits for the discrimination and selection of genotypes in breeding programs.

MATERIALS AND METHODS

Experimental site and plant materials

In this study, the phenological, morphological, pomological and sensorial characteristics of three promising natural hybrids of *Prunus armeniaca* × *P. salicina* (Bavanat) and *P. cerasifera* × *P. armeniaca* (Shiraz and Shahriar) (Khakzad *et al.*, 2013; Zarifi and Gharehsheikh Bayat, 2018) preserved in the collection of Horticultural Science Research Institute (N35°51′27″, E50°51′46″ and altitude 1235 m), Karaj, Iran, were evaluted. The examined genotypes were 7 years old collected from different geographical regions of Iran including Bavanat (N30°27′14″; E53°39′01″), Shiraz (N 29°39′13″; E 52°28′53″) and Shahriar (N35°39′35″; E51° 03′33″). Standard cultural practices were performed on the trees of the studied hybrids.

Analysis of phenological, pomological, and morphological traits

This research examined phenology, 54 qualitative morphology, and 23 quantitative pomology characteristics during three growing seasons (2018 to 2020). The phenological stages were determined according to Chapman and Catlin (1976) for three years. The growth stage 5 (white bud) was considered as the beginning of flowering, and the ending of flowering was marked by petal fall (stage 7). The mean temperatures during the phenological observations in 2018-2020 were 11.5, 8.6 and 9.4 °C, respectively.

The qualitative morphological characteristics were measured based on rating and coding by Japanese plum descriptor (UPOV, 2010). Total soluble solids (TSS) and titratable acidity (TA) were determined according to Latimer (2016). Antioxidant activity was calculated by DPPH (2,2-diphenyl-1-picrylhydrazyl) radical scavenging activity according to Nisar *et al.* (2015).

Sensory attributes (Panel test)

To measure the fruit attractivity and flavor, ten panelists (5 males and 5 females, between 27 and 63 years old) evaluated two typical fruits of each genotype by filling a questionnaire with the following parameters: fruit size, fruit shape, skin color, aroma, flavor, sweetness, acidity, juiciness, and texture. The score ranged from 1 to 9 for each parameter in which 1 indicated the minimum score and 9 represented the maximum rate for each trait (Butac *et al.*, 2015).

Statistical analysis

The pomological studies were performed on ten random samples at the fruit maturity stage, which were replicated in six trees for each genotype. Coefficient of variation (CV) of qualitative and quantitative traits was calculated following the formula as described by Mellidou *et al.* (2020), and reported in Khadivi-Khub and Barazandeh (2015) and Mirheidari *et al.* (2020):

$$CV (\%) = (SD/\bar{x}) \times 100$$

where SD is the standard deviation and \bar{x} is the mean values. Mean values and standard deviation were calculated on the basis of six individual samples (qualitative traits) or of sixty fruits (quantitative traits) for each genotype. Combined ANOVA was conducted using SPSS 22.0 software and means were separated using Duncan's multiple range test at p < 0.05. Principal component analysis (PCA) was performed to identify the most variable characteristics among the genotypes. The data of the sensorial attributes were subjected to normal scores by Tukey's formula prior to performing ANOVA. The following equation is used to normalize the sensorial data:

$$(r-\frac{1}{3})/(n+\frac{1}{3})$$



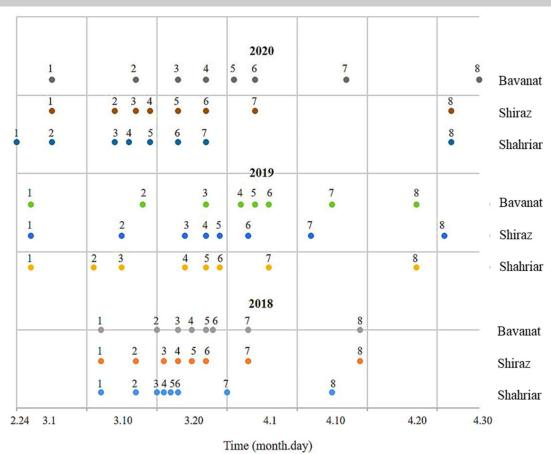


Fig. 1. The phenogram of bud growth stages from dormant to fruit set according to Chapman and Catlin (1976) in three plum and apricot hybrids during 2018-2020. 1: Dormant, 2: Swollen bud, 3: Bud burst, 4: Green cluster, 5: White bud, 6: Bloom, 7: Petal fall, 8: Fruit set.

where r is the rank of score value, ranging from 1 to n (Solomon and Sawilowsky, 2009). The correlations between sensorial attributes were calculated based on Pearson's bivariate correlation coefficient by using SPSS 22.0 software. The GGEBiplotGUI package in R 4.0.2 was used for genotype-by-trait (GT) biplot analysis. The model for the GT-biplot is given as:

$$\frac{a_{ij-\beta_j}}{\sigma_i} = \sum \lambda_i \Sigma_{ij} \eta_{ij} + \varepsilon_{ij} = \sum \Sigma_{ij} \eta_{ij} + \varepsilon_{ij}$$

where α_{ij} is the mean value of genotype i for trait j, β_j is the mean value of all genotypes for trait j, σ_j is the standard deviation of trait j among genotypes means, λ_i is the singular value for principal component n (PCn), ϵ_{ij} and η_{ij} are scores for treatment i and trait j on PCn, respectively, and ϵ_{ij} is the residual associated with treatment i in trait j (Yan and Rajcan, 2002).

RESULTS

Phenological characteristics

The time of flowering beginning was from March 14 (Bavanat, 2020) to March 29 (Shahriar, 2019), and bloom was March 22 (Bavanat, 2020) to April 11 (Shahriar, 2020) (Fig. 1). Although the beginning of flowering

varied between genotypes, all these genotypes were classified as very early flowering (Table 1). The flowering of Shahriar began 5-12 and 2-8 days later than Bavanat and Shiraz, respectively, and ended 3-20 and 0-13 days later than Bavanat and Shiraz, respectively. Generally, the flowering period in the genotypes was in the order of Bavanat > Shiraz > Shahriar.

Morphological and pomological characteristics

The results of qualitative attributes showed the variations in many of the studied traits. The coefficient of variations (CV%) varied from 0 to 56% (Table 1). The highest was recorded in the leaf blade shape and the beginning of the fruit ripening. Out of the 54 traits, 22 traits did not show any variation. The genotypes showed different tree habits including spreading, upright, and semi-upright in Bavanat, Shiraz, and Shahriar, respectively, while tree growth vigor and bearing type were the same in all three genotypes. Leaf traits including leaf blade shape, leaf blade angle, and leaf blade incision were quite different between the three genotypes. The genotypes showed two leaf blade shapes, i.e., obovate (Shahriar) and ovate (Bavanat and Shiraz). The color of the leaf blade was medium green in all genotypes (Table 1 and Fig. 2).



Table 1. Qualitative morphological and pomological characters based on International Union for the Protection of New Varieties of Plants (UPOV, 2010) among three natural hybrids of plum and apricot.

| Trait | | Genotype | CV (%) | |
|--|-----------------------|-----------------------|-----------------------|---------|
| - | Bavanat | Shiraz | Shahriar | CV (70) |
| Type of bearing | spurs and long shoots | spurs and long shoots | spurs and long shoots | 0 |
| Tree vigor | medium | medium | medium | 0 |
| Tree habit | spreading | upright | semi-upright | 25 |
| One year old shoot color | greyish brown | greyish brown | greyish brown | 0 |
| One year old shoot position | markedly held out | markedly held out | markedly held out | 0 |
| Spur length | medium | medium | medium | 0 |
| Bud: size | medium | medium | medium | 0 |
| Bud: shape | acute | acute | acute | 0 |
| Leaf blade: length/width ratio | slightly elongated | slightly elongated | moderately elongated | 35.3 |
| Leaf blade: shape | ovate | ovate | obovate | 56.5 |
| Leaf blade: color | medium green | medium green | medium green | 0 |
| Leaf blade: angle | obtuse | right angled | acute | 41.2 |
| Leaf: blade: glossiness | weak | weak | weak | 0 |
| Leaf blade: density of pubescence | sparse | sparse | sparse | 0 |
| Leaf blade: incision of margin | bi-crenate | bi-crenate | serrate | 20.2 |
| Petiole length | long | long | long | 0 |
| Pedicel | short | short | short | 0 |
| Flower diameter | large | large | large | 0 |
| Flower arrangement | touching | touching | touching | 0 |
| Sepal shape | medium ovate | medium elliptic | broad ovate | 37.4 |
| Petal shape | circular | obovate | circular | 35.3 |
| Petal undulation margin | weak | weak | medium | 35.3 |
| Stigma position | above | above | below | 40.4 |
| Fruit: length stalk | short | short | short | 0 |
| Fruit: size | medium | medium | medium | 0 |
| Fruit: height | medium | medium | medium | 0 |
| Fruit: width | medium | medium | medium | 0 |
| Fruit: shape | oblate | circular | circular | 14.1 |
| Fruit: symmetry | moderately asymmetric | moderately asymmetric | strongly asymmetric | 40.8 |
| Fruit: shape base | truncate | depressed | truncate | 20.2 |
| Fruit: shape apex | rounded | rounded | rounded | 0 |
| Fruit: depth of stalk cavity | medium | medium | medium | 0 |
| Fruit: depth of width cavity | medium | medium | medium | 0 |
| Fruit: depth of suture | shallow | medium | shallow | 20.2 |
| Fruit: bloom of skin | absent or very weak | weak | medium | 54.4 |
| Fruit: ground color of skin | yellow | not visible | yellow | 46.6 |
| Fruit: relative area of over color | medium | very large | large | 23.3 |
| Fruit: color of skin | medium red | dark red | purple | 20 |
| Fruit: pattern of over color | mottled | solid flush only | mottled | 20.2 |
| Fruit: color of flesh | yellowish green | orange | orange | 21.7 |
| Fruit: firmness | soft | soft | medium | 25.7 |
| Fruit: juiciness | high | high | low | 40.4 |
| Fruit: acidity | low | low | medium | 35.4 |
| Fruit: sweetness | medium | high | low | 40.8 |
| Fruit: adherent | non-adherent | adherent | adherent | 40.4 |
| Fruit: fiber | low | low | medium | 35.3 |
| Stone shape: lateral view | narrow elliptic | broad ovate | circular | 46.7 |
| Stone shape: ventral view | medium elliptic | medium elliptic | broad elliptic | 20.2 |
| Stone shape: basal view | narrow elliptic | medium elliptic | broad elliptic | 40.8 |
| Stone symmetry: lateral view | strongly asymmetric | strongly asymmetric | symmetric | 40.4 |
| Stone texture: lateral surface | granular | rough | granular | 20.2 |
| Stone: width of stalk-end | medium | narrow | broad | 40.8 |
| Time of beginning flowering | very early | very early | very early | 0 |
| Time of fruit ripening CV: coefficient of variation | very early | very early | early | 56.5 |

CV: coefficient of variation






Fig. 2. Tree habit and characteristic of leaf, fruit and stone in the three natural hybrids of plum and apricot.

Fruit shape, skin color and pattern, fruit symmetry, and fruit base shape varied among the studied genotypes. The predominant shape of the fruits was circular. Fruit skin color ranged from purple (Shahriar) to dark red (Shiraz), with red being the predominant color (two out of three genotypes). Fruit flesh color was predominantly orange (Shiraz and Shahriar), while Bavanat was yellowish-green

(Table 1 and Fig. 2). Fruit flesh firmness was soft in Bavanat and Shiraz (1.9 and 2.1 kg/cm², respectively) and medium in Shahriar (2.5 kg/cm²) (Tables 1 and 2). The stone shape in the lateral view was narrow elliptic (Bavanat), broad ovate (Shiraz), and circular (Shahriar) (Table 1 and Fig. 2). The basal shape of the stone differed from narrow elliptic to broad elliptic.



Table 2. The combined ANOVA of the qualitative pomological traits in the three natural hybrids of plum and apricot.

| Source of variation (SOV) | Year (Y) | Replication (Year) | Genotype (G) | G x Y | Error | CV (%) |
|--|-----------------------|--------------------|-----------------------|------------------------|----------|--------|
| Degree of freedom (df) | 2 | 15 | 2 | 4 | 30 | |
| Yield (Yi) | 22.17 ^{ns} | 245.49 | 6743.17 ^{**} | 16.58 ^{ns} | 43.03 | 30.5 |
| Fruit number (FN) | 53104.8 ^{ns} | 160699.5 | 19169225.7** | 34574.96 ^{ns} | 49227.53 | 21.3 |
| Fruit weight (FW) | 0.130 ^{ns} | 70.61 | 159.19 ^{**} | 0.324 ^{ns} | 1.456 | 5.5 |
| fruit volume (FV) | 530.32** | 0.342 | 158.14 ^{**} | 8.5** | 0.484 | 3.4 |
| Fruit length (FL) | 101.21** | 0.489 | 61.25** | 2.1* | 0.549 | 2.4 |
| Lateral width (LW) | 139.5** | 0.369 | 5.59 ^{ns} | 8.14** | 0.631 | 2.6 |
| Ventral width (VW) | 249.8** | 18.83 | 20.20 ^{ns} | 13.66 ^{ns} | 20.7 | 13.5 |
| Fruit firmness (FF) | 0.027 ^{ns} | 0.15 | 7.63 [*] | 0.025 ^{ns} | 0.14 | 7.7 |
| Depth of stalk cavity (DSC) | 30.6 ^{ns} | 30.76 | 36.3 ^{ns} | 28.33 ^{ns} | 31.4 | 10 |
| Fruit length/ Ventral width (FL/VW) | 0.006** | 0.0003 | 0.036* | 0.004** | 0.0003 | 1.7 |
| Fruit length/ Lateral width (FL/LW) | 0.014 ^{ns} | 0.009 | 0.059 ^{ns} | 0.009 ^{ns} | 0.01 | 10.4 |
| Fruit flesh wet weight (FFW) | 476.26** | 0.366 | 171.20 ^{**} | 9.7** | 0.462 | 3.4 |
| Fruit flesh dry weight (FFD) | 34.16** | 0.029 | 24.43** | 1.2 [*] | 0.37 | 11.3 |
| Fruit flesh wet weight/ Fruit flesh dry weight | 0.021 ^{ns} | 0.031 | 42.37** | 0.005 ^{ns} | 0.014 | 3 |
| Stone weight (SW) | 0.978** | 0.016 | 0.144 ^{ns} | 0.065 ^{ns} | 0.019 | 7.1 |
| Kernel weight (KW) | 3.42 [*] | 0.82 | 3.15ns | 2.05ns | 0.12 | 33.6 |
| Fruit weight/ Stone weight (FW/SW) | 38.23** | 0.519 | 74.99 ^{**} | 5.62** | 0.569 | 6.6 |
| Kernel weight/ Stone weight (KW/SW) | 1.56 ^{ns} | 0.48 | 1.87 ^{ns} | 1.15 ^{ns} | 0.06 | 48.4 |
| Total soluble solids (TSS) | 1.81 [*] | 0.249 | 52.66** | 3.77** | 0.453 | 3.7 |
| Titratable acidity (TA) | 0.11* | 0.22 | 23.20** | 0.023 ^{ns} | 0.19 | 13.2 |
| Total soluble solids/ Titratable acidity | 0.414 ^{ns} | 0.125 | 91.09** | 3.09 [*] | 0.15 | 6.3 |
| Acidity (pH) | 0.09** | 0.13 | 6.36** | 0.021 ^{ns} | 0.12 | 8.5 |
| Radical scavenging activity (DPPH) | 0.31 ^{ns} | 169.46 | 829.15 ^{**} | 0.77 ^{ns} | 25.8 | 28.1 |

^{*, **,} ns: significant difference at P< 0.05, P<0.01 and non-significant, respectively

Table 3. The quantitative pomological traits in the three hybrids of plum and apricot (mean of 2018–2020)

| Genotype | Bavanat | Shiraz | Shahriar |
|---------------------------|---------|--------|----------|
| Yi ^a (kg/tree) | 18.3b | 3.8c | 42.2a |
| FN | 763.1b | 174.8c | 2182.2a |
| FW (g) | 24.5a | 22.3b | 18.6c |
| FV (cm ³) | 23.0a | 20.7b | 17.2c |
| FL (mm) | 32.9a | 31.9b | 29.3c |
| LW (mm) | 30.9 | 30.5 | 29.8 |
| VW (mm) | 34.5 | 32.5 | 34 |
| FF (kg/cm ²) | 1.9b | 2.1b | 2.5a |
| DSC (mm) | 4.4c | 4.9 b | 5.7a |
| FL/VW | 1.07a | 1.05b | 0.98c |
| FL/LW | 1.02 | 0.96 | 0.91 |
| FFW (g) | 22.7a | 20.3b | 16.6c |
| FFD (g) | 4.0b | 5.9a | 6.1a |
| FFW/FFD | 5.7a | 3.4b | 2.7c |
| SW (g) | 1.8 | 1.9 | 2.3 |
| KW (g) | 0.87 | 1.17 | 1.04 |
| FW/SW | 13.4a | 11.4b | 9.3c |
| KW/SW | 0.45 | 0.58 | 0.49 |
| TSS | 17.9b | 20.2a | 16.8c |
| TA | 2.6b | 2.6b | 4.6a |
| TSS/TA | 6.8 b | 8.1 a | 3.7 c |
| pН | 4.4a | 4.4a | 3.4b |
| DPPH (%) | 42.4c | 55.4b | 60.0a |

^{1.} Means with at least one common letter do not differ significantly according to DMRT (p< 0.05).

The results of combined ANOVA revealed a significant difference between genotypes for most quantitative pomological traits (Table 2). The yield of genotypes was significantly different, ranging from 3.8 (Shiraz) to 42.2 kg/tree (Shahriar). The interaction between genotype and year for fruit yield was not significant (Table 3). The results showed that fruit weight differed among genotypes, and higher fruit weight was produced in Bavanat, Shiraz, and Shahriar, respectively. Fruit number varied among the genotypes, but it was constant in three years. Shahriar showed the highest number of fruits (2182.2 fruit/tree) and the least number was recorded in Shiraz (174.8 fruit/tree). Length, weight and volume of fruits showed a significant difference among genotypes and were affected by environmental conditions during the three experimental years. Fruit length ranged from 29.3 to 32.9 mm. The highest of these traits were recorded in Bavanat followed by Shiraz and Shahriar (Table 3). Fruits in all three genotypes were medium-sized (Table 1), and their weight ranged from 18.6 g (Shahriar) to 24.6 g (Bavanat) (Table 3).

The genotypes did not have significant differences in fruit stone weight and also kernel weight/stone weight. Besides, the interaction of genotype and year was not significant. One of the most important characteristics of fresh fruits, such as plums and plumcots, is the fruit weight/fruit stone ratio. This trait is affected by the environment. The means comparison showed that

^{2.} a: Abbreviations as in Table 2



Bavanat had the highest value (13.4) while Shahriar had the lowest (9.3) (Table 3).

The genotypic effect on TSS was significant and varied from 16.8 (Shahriar) to 20.2 Brix (Shiraz). TA ranged from 2.6 (Bavanat and Shiraz) to 4.6 (Shahriar). The pH of fruit juice significantly differed among the genotypes. The highest pH was 4.4 in Bavanat and Shiraz, which was significantly higher than that of Shahriar (3.4). TSS/TA ratio was 6.8, 8.1, and 3.7 for Bavanat, Shiraz, and Shahriar, respectively. Differences were also found in DPPH radical scavenging activity among genotypes. Shahriar had the highest antioxidant activity (60.0%) followed by Shiraz (55.4%) and Bavanat (42.4%) (Table 3).

Principal component analysis

The results revealed that the first six components could represent 90.03% of the total variability in PCA. Eigenvalues of > 1.0 were considered to be significant for the studied traits (Table 4). PC1 explained 47.2% of the total variance and comprised the most important traits including yield, fruit number, fruit weight, fruit volume, fruit length, fruit firmness, fruit length/ventral width, fruit flesh fresh weight, fruit weight/stone weight, TSS, TA, TSS/TA, pH and DPPH. PC2, which comprised fruit ventral width, lateral width, fruit flesh dry weight, and stone weight explained 23.7% of the total variance. PC3 correlated with kernel weight and kernel weight/stone weight and accounted for 10.6% of the total variance.

Sensorial analysis

The total score was calculated for each questionnaire, and then a general mark was calculated by an average of 10 panelists. The mean comparison of normalized data showed a significant difference in all sensorial attributes except for fruit shape (Table 5). The highest values (general score) based on the panelists' evaluation for Bavanat, Shiraz, and Shahriar were 59, 58, and 60.1, respectively. There were positive and negative correlations between fruit size with aroma and taste, respectively. Texture also showed a strong negative correlation with sweetness and a positive correlation with acidity and juiciness (Table 6).

GT-biplot analysis

The genotypes vs. traits biplot (GT-biplot) analysis showed that all of the total variation was explained through the first two PCs (69.09 and 31.91% for PC1 and PC2, respectively). The 23 pomological studied traits were divided into three sectors (Fig. 3A). The first sector comprised yield, fruit number, fruit firmness, TA, DPPH, stone weight (SW), and fruit flesh dry weight. Shahriar was the most responsive to these traits. The second sector consisted of ventral width (VW), fruit volume, fruit lateral width (LW), fruit flesh fresh weight, fruit weight (FW), fruit length (FL), FW/SW, pH, and FL/VW. Bavanat was

Table 4. Correlation between original variables and the first three principle components (PCs).

Vol. 66, No. 4

| Trait | PC1 | PC2 | PC3 |
|----------------------------|--------|--------|--------|
| Yield | -0.743 | 0.374 | -0.309 |
| Fruit number | -0.846 | 0.406 | -0.220 |
| Fruit weight | 0.394 | -0.153 | -0.347 |
| Fruit volume | 0.745 | 0.637 | -0.144 |
| Fruit length | 0.833 | 0.489 | -0.120 |
| Lateral width | 0.529 | 0.806 | -0.031 |
| Ventral width | 0.186 | 0.640 | -0.202 |
| Fruit firmness | -0.932 | 0.306 | 0.190 |
| Depth of stalk cavity | 0.053 | 0.019 | 0.181 |
| FL/VW | 0.563 | -0.651 | -0.182 |
| FL/LW | 0.313 | -0.301 | 0.236 |
| Fruit flesh wet weight | 0.766 | 0.609 | -0.158 |
| Fruit flesh dry weight | 0.002 | 0.748 | 0.514 |
| FFW/FFD | 0.612 | -0.199 | -0.661 |
| Stone weight | 0.061 | 0.744 | 0.178 |
| Kernel weight | 0.289 | 0.307 | 0.630 |
| Fruit weight/Stone weight | 0.829 | 0.263 | -0.298 |
| Kernel weight/Stone weight | 0.293 | 0.280 | 0.630 |
| TSS | 0.565 | -0.455 | 0.483 |
| TA | -0.927 | 0.333 | 0.031 |
| TSS/TA | 0.858 | -0.415 | 0.186 |
| pH | 0.938 | -0.279 | -0.064 |
| DPPH | 0.671 | 0.384 | 0.255 |
| Variance (%) | 47.2 | 23.7 | 10.6 |
| Cumulative variance (%) | 47.2 | 70.9 | 81.5 |

Abbreviations as in Table 2

the most responsive to the second group of traits. Finally, Shiraz was the winning genotype in the third sector containing the depth of stalk cavity, kernel weight (KW), TSS, KW/SW, FL/LW, and TSS/TA. Positive correlations were found among yield, fruit number, fruit firmness and TA. On the other hand, yield negatively correlated with fruit weight, fruit volume, fruit length, fruit flesh wet weight, fruit weight/stone weight, TSS, TSS/TA and pH. Fig. 3B shows the representativeness and discriminating capacity of each genotype towards the studied traits. The performance of genotypes according to the mean of traits is depicted by the average traits coordination (ATC) method. The small circle on the line passing through the coordinate axis represents the mean of the traits. The projection (dashed line) length, i.e., the distance between the genotype and the coordinate axis, is a measure of its discriminating ability: the longer vector is the more discriminating genotype. The angle of the projection from a genotype onto the coordinate axis represents the genotype's representativeness (Yan, 2001; Yan and Rajcan 2002). Therefore, Shahriar showed representativeness of the traits, while Bavanat showed good discrimination. The ideal genotype is the one presenting high means in all traits. Based on the pomological studied traits, none of the genotypes can be considered the ideal genotype (Fig. 3C).



Table 5. Sensorial attributes in three plum and apricot hybrids.

| Canatina | Exterior (commercial) aspect of fruits | | | Pulp traits (sensory traits) | | | | | |
|----------|--|--------|------------|------------------------------|--------|-----------|---------|-----------|---------|
| Genotype | Size | Shape | Skin color | Odor intensity | Flavor | Sweetness | Acidity | Juiciness | Texture |
| Bavanat | 5.26 [*] a | 8.46 a | 8.16 b | 2.26 a | 5.56 b | 5.36 b | 4.96 b | 8.06 a | 2.26 b |
| Shiraz | 3.06 c | 8.76 a | 8.76 a | 1.26 b | 7.56 a | 8.46 a | 1.36 c | 8.26 a | 1.86 b |
| Shahriar | 3.76 b | 8.86 a | 8.86 a | 1.36 b | 7.86 a | 3.46 c | 6.56 a | 4.86 b | 5.66 a |

Means with at least one common letter do not differ significantly according to DMRT (p< 0.05)

*: 1 indicated the minimum score and 9 represented the maximum rate for each trait.

Table 6. Pearson's correlation coefficients between sensorial attributes in three natural plum and apricot hybrids.

| Traits | Size | Shape | Skin color | Odor intensity | Flavor | Sweetness | Acidity | Juiciness |
|----------------|-----------------|-------|------------|----------------|--------|---------------------|---------|-----------|
| Shape | -0.23 | | | | | | | |
| Skin color | -0.26 | 0.13 | | | | | | |
| Odor intensity | 0.47** | -0.23 | 0.09 | | | | | |
| Flavor | - 0.48** | 0.36 | 0.19 | -0.32 | | | | |
| Sweetness | -0.27 | 0.01 | 0.07 | 0.02 | 0.11 | | | |
| Acidity | 0.36 | -0.04 | 0.15 | 0.14 | 0.02 | -0.88** | | |
| Juiciness | 0.19 | -0.09 | 0.24 | 0.09 | -0.26 | 0.72** | -0.67** | |
| Texture | -0.1 | 0.17 | 0.24 | -0.04 | 0.31 | -0.67 ^{**} | 0.67** | 0.93** |

^{**:} significant difference at p<0.01.

DISCUSSION

Phenological characteristics revealed that the blossoming period varied among genotypes, although they were all very early flowering and under the risk of spring frost damage. Ganji Moghaddam et al. (2011) and Khadivi-Khub and Barazandeh (2015) reported genotypic dependence in flowering time between plum cultivars. Moreover, Głowacka et al. (2021) demonstrated the time and length of flowering period in Japanese plums depended on the year and cultivar. Blooming and consequently harvesting time may change every year depending on the environmental conditions, however the flowering time was not affected by the interaction of year × genotype and the order of the flowering starting time among the genotypes was stable during the three years of the present investigation. In contrary, Koskela et al. (2010), Liverani et al. (2010) and Khadivi-Khub and Barazandeh (2015) believe that these traits are affected by the interaction of genotype with the environment. Variation in flowering time of genotypes in similar geographical conditions might be a result of different heat requirements (Asma and Ozturk, 2005). Variation in flowering time of genotypes in similar geographical conditions may be the result of different heat requirements. The flowering period is affected by year (environment), so that flowering period was shorter in 2018 than the other two years as it had a higher mean temperature.

Natural hybrids of plum and apricot were evaluated for 54 qualitative morphological attributes based on the Japanese plum descriptor. Of these, 32 qualitative traits showed diversity for coefficient of variation. The CV value can be an indicator to genetic diversity, as the traits with no variations (CV = 0%) are homogeneous and

cannot be used to distinguish the genotypes. Accordingly, the investigated genotypes were different concerning tree habit, most leaf and fruit traits, all stone characteristics and fruit ripening time. Similarly, Kumar et al. (2015) found high CV values in fruit and kernel characteristics of Indian apricot genotypes. The vegetative growth behavior of plum depends on the varietal characteristics and environmental conditions of the region (Sosna, 2002; Vitanova et al., 2004). Aazami and Jalili (2011) and Khadivi-Khub and Barazandeh (2015) reported that leafrelated criteria had significant morphological diversity among Iranian plums and plumcots. In addition, the characteristics of the stone in *Prunus* are almost stable, so the fruit stone shape is useful for genotype identification (Bilgin et al., 2020; Khadivi-Khub and Barazandeh, 2015; Woldring, 2000). Kumar et al. (2015) reported that apricot stones can be used to determine genotypes and its kernel oil has great value in food and medicine.

The fruit yield is a very important characteristic due to its economic importance. The yield of three genotypes was not affected by variable factors such as temperature, humidity, and rainfall during the three crop seasons and showed yield stability across the three years. However, yield was inversely related to fruit weight, So that Shariar had a high yield that had an adverse effect on the fruit weight and size, which was also reported by Głowacka *et al.* (2021) on Japanes plum cultivars.

The dominant shape of the fruits, stones, and leaves of Shiraz and Shahriar were the plum type, while Bavanat was apricot type. Zhivondov (2010) conducted pomological studies on plum-apricot hybrids and reported that the plum type dominated in the shape of the fruits, stones and leaves. Variation among parameters as fruit weight, fruit color, and firmness are very important in breeding studies (Khadivi-Khub and Khalili, 2017;



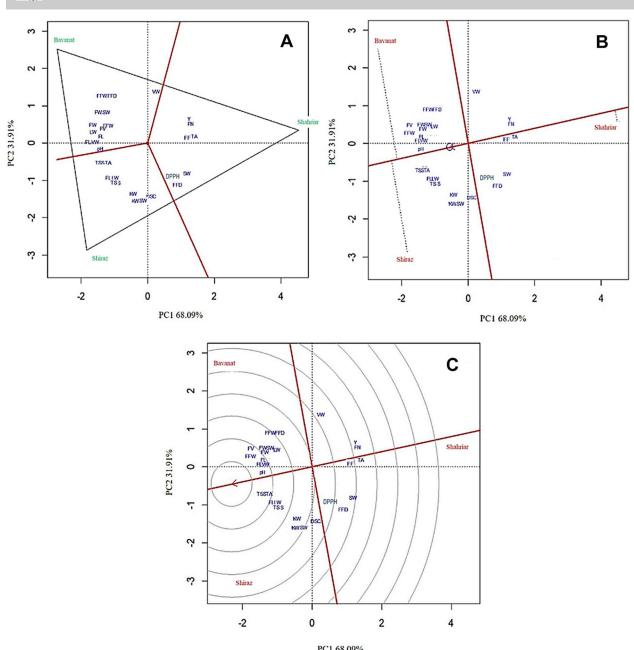


Fig. 3. GT biplot representing: **A**. the "which-won-where" graph, **B**. means x stabilities, indicating the ranking of three plum and apricot hybrids according to the traits, and **C**. an estimate of the ideal genotype. Abbreviations as in Table 3

Wani et al., 2017). The predominant shape, skin color, flesh color and flesh firmness of the fruits were circular, red, orange and soft-medium, respectively. These traits are very important quality factors that have a significant impact on consumer perception due to the fruit attractiveness (Ruiz and Egea, 2008). In plum and plumcot, round shapes without protruding tip and dark-red fruits are preferred by consumers (Crisosto et al., 2007; Ruiz and Egea, 2008). Anthocyanins, carotenoids, flavonols, proanthocyanidins and hydroxycinnamic acid derivatives are the major phytochemicals and pigments in plum fruits, but anthocyanins are predominantly

responsible for the colors in red peel and flesh plums (Fanning et al., 2014; Wang et al., 2012). However, fruit skin color is dependent on tree location, temperature, tree growth habit, the microclimate of the canopy, light distribution, and genetics (Ionica et al., 2013; Mirheidari et al., 2020). Fruit flesh color also is strongly affected by environmental conditions and may depend on the maturity stage of the fruit (Ionica et al., 2013). Our results are in accordance with the results of Khadivi-Khub and Barazandeh (2015) and Milošević and Milošević (2012), who have reported that fruit color and fruit shape may be the most important characteristics for differentiating



plum cultivars. Higher quality fruits have firmer flesh, which affects the fruit's shelf life and consumer acceptance. Morphological and pomological variations were reported in genotypes of apricot (Bilgin *et al.*, 2020; Ruiz and Egea, 2008), plum and prune (Ganji Moghaddam *et al.*, 2011; Sedaghathoor *et al.*, 2009).

In addition, fruit size, dry matter, and soluble solid content are the most important marketability traits that determine fruit quality. Smaller fruits are typically sweeter and more suitable for processing, especially for the production of dried fruits, such as prunes (Maghlakelidze et al., 2017; Wolf et al., 2020). Although in our experiment, the fruit weight was not affected by the year, however, Głowacka et al. (2021) found that the fruit weight of the P. salicina cultivars varies from year to year and mainly depends on the climatic conditions and yield/plant. Milošević and Milošević (2012) reported that the fruit weight of Serbian plum cultivars was in the range of 6.2-28.0 g, while Khadivi-Khub and Barazandeh (2015) observed a range of 16.3-31.0 g. Our results are consistent with these reports (18.6-24.5 g). On the other hand, Yaman and Uzun (2020) found average fruit mass in apricot × plum hybrid combinations was 30.7 g. The fruit characteristics provide important groups of traits relative to the characterization of plum, and certain traits such as fruit size, fruit diameter, and skin color have been used to distinguish plum cultivars and genotypes (Božović et al., 2017; Maghlakelidze *et al.*, 2017; Šebek *et al.*, 2016).

TSS and TA content are analyses commonly used to indicate quality and to account for consumer acceptability of fruits (Crisosto et al., 2004). Genetic variations in the TSS content of plum and apricot were reported by several authors and Barazandeh, (Khadivi-Khub Mirheidari et al., 2020). The TSS content of three natural hybrids in this research was consistent with the reports of Kumar et al. (2015), Milošević and Milošević (2012), and Khadivi-Khub and Barazandeh (2015), and higher than the findings of Yaman and Uzun (2020). According to results of TA and pH, Shahriar was sourer than the other two genotypes. Consumers prefer low-acid fruits, and fruits are perceived as sweet if the TA value is less than 0.6% and the TSS content varies between 10 and 12 Brix. The plum fruits with TSS content of at least 12 Brix were acceptable for the market (Crisosto et al., 2004; Kitzberger et al., 2017; Wolf et al., 2020). However, if the TA value was greater than 1%, the consumers would perceive the sweetness of the fruit provided that the TSS values were above 15% (Kitzberger et al., 2017). The value of TSS in the three genotypes was almost high. The TSS/TA ratio, which indicates the taste and acceptance index by the consumer, showed moderate and low values in these genotypes due to the high TA content. On the other hand, Głowacka et al. (2021) reported a negative correlation between the yield of trees and quality of Japanese plum fruit. Our results confirm this relationship, and the acceptance index of Shiraz (with the lowest yield) was the highest, followed by Bavanat and Shahriar (with the highest yield).

DPPH assay was used to evaluate antioxidant activity among genotypes. In Shahriar and Shiraz, whose flesh color was orange, a higher antioxidant activity based on DPPH assay was observed than Bavanat with yellowish green flesh color. Byrne *et al.* (2004) found that anthocyanin, phenolic contents and antioxidant activity were higher in red/purple-flesh peach and plum varieties than in light colored flesh varieties. They suggested that red/purple-flesh peaches and plums have a greater potential health benefit based on antioxidant content and activity. A positive correlation has also been observed between vitamin C, anthocyanin and phenolic contents with antioxidant activity in fruits of the plum genotypes (Nisar *et al.*, 2015).

Principal component analysis (PCA) was used to identify the most significant traits in the dataset. All the components of the quantitative data had an eigenvalue of over 1. The first component was strongly correlated with yield, fruit number, fruit dimensions, and fruit quality traits. Kumar et al. (2015) found the first PC was positively related to fruit number, yield and physical properties of fruit, stone and kernel of apricot genotypes. These attributes were the most effective ones for separating and identifying the studied accessions. These results in some cases were in agreement with the results reported by other plum studies (Crisosto et al., 2007; Milošević and Milošević, 2012). Yilmaz et al. (2012) used 57 morphological traits to characterize diversity in Turkish apricot germplasm. They revealed that 21 components might be sufficient to divid apricot accessions instead of using 57 morphological criteria.

Based on the results of sensory attributes, the consumer's top preference was Shahriar followed by Bavanat and Shiraz, while based on pomological evaluations, Bayanat had acceptable specifications. Indeed, there was less agreement between the chemical and sensorial analyses. Crizosto et al. (2004) and Kitzberger et al. (2017) showed that fruits with higher TSS were more acceptable by consumers. However, despite this, Shahriar with low TSS had the highest general marks. In contrary to our results, Madalina et al. (2015) reported that large fruits and excellent taste were considered the best characteristics for fresh consumption of plum cultivars based on panel test. There are traits related to the mouth feeling like crispness, fibrousnesses, juiciness, toughness, etc. (Piagnani et al., 2013). Probably, our panelists paid more attention to the other traits, such as skin color, acidity, and texture than the size and sweetness of the fruits.

GT-biplot analysis was conducted to assess genotypes based on multiple traits and identifies those that are superior in the desired variables. GT-biplot accounted 100% of the total variation indicating the accuracy of associations among the measured traits by the biplot



method (Yan and Kang, 2003). It was found that each genotype was superior in some important traits. For instance, two hybrids (i.e., Shiraz and Shahriar) had marketable dark-red colored fruits. The attractive and large-sized fruits of the Bavanat hybrid gave it an advantage on marketability. In spite of the small size of the Shahriar fruits, it showed the highest yield and overall score of the panel test. Nevertheless, Shiraz is closer to the ideal genotype than Bavanat and Shahriar. To achieve cultivars with high fruit yield and quality, crosses could be performed between genotypes with high yield, fruit number, antioxidant activity (Shariar), large fruit size, high fruit weight/stone weight ratio (Bavanat) and high TSS (Shiraz). Therefore, each genotype can be considered as important germplasm resources to develop new cultivars in plum and apricot breeding programs.

ACKNOWLEDGMENTS

The authors would you like to thank Dr. Behnam Naserian Khiabani for his cooperation in data analysis.

LITERATURE CITED

- **Aazami, M.A. and E. Jalili.** 2011. Study of genetic diversity in some Iranian plum genotypes based on morphological criteria. Bulg. J. Agric. Sci. **17(4)**: 424–428.
- **Asma, B.M. and K. Ozturk.** 2005. Analysis of morphological, pomological and yield characteristics of some apricot germplasm in Turkey. Genet. Resour. Crop Evol. **52(3)**: 305–313
- Baek, S., K. Choi, G.B. Kim, H.J. Yu, A. Cho, H. Jang, C. Kim, H.J. Kim, K.S. Chang, J.H. Kim and J.H. Mun. 2018. Draft genome sequence of wild *Prunus yedoensis* reveals massive inter-specific hybridization between sympatric flowering cherries. Genome Biol. 19(1): 127.
- Bilgin, N.A., Y. Evrenosoğlu, A. Mısırlı and R. Kokargül. 2020. Analysis of fruit properties of 'Hacıhaliloğlu' × 'Boccucia' hybrid population. Erwerbs-Obstbau. 62(2): 231–239.
- Božović, D.B., Bosančić, A. Velimirović, S. Ercisli, V. Jaćimović and H. Keles. 2017. Biological characteristics of some plum cultivars grown in Montenegro. Acta Sci. Pol. Hortorum Cultus. 16(2): 35–45.
- Burgos, L., C. Petri and M.L. Badenes. 2007. Prunus spp. In: Pua, E.C. and M.R. Davey. (eds.), Transgenic Crops V. 283–307. Springer-Verlag, Berlin Heidelberg.
- Butac, M., M. Militaru, C. Plopa and M. Sumedrea. 2015. Evaluation of some new plum cultivars for fresh consumption in correlation with consumer preferences. Fruit Grow. Res. 31(1): 38–43.
- Byrne, D., M. Vizzotto, L. Cisneros-Zevallos, D. Ramming and W. Okie. 2004. Antioxidant content of peach and plum genotypes. HortSci. 39(4): 798C–798.
- Chapman, P. and G. Catlin. 1976. Growth stages in fruit treesfrom dormant to fruit set. N.Y. Food Life Sci. Bull. 58: 658– 663.
- Cici, S.Z. and R.C. Van Acker. 2010. Gene flow in *Prunus* species in the context of novel trait risk assessment. Environ. Biosafety Res. **9(2)**: 75–85.

- Crisosto, C.H., D. Garnera and G.M., Crisosto. 2004. Increasing 'Blackamber' plum (*Prunus salicina* Lindell) consumer acceptance. Postharvest Biol. Technol. **34(3)**: 237-244
- Crisosto, C.H., G.M. Crisosto, G. Echeverria and J. Puy. 2007. Segregation of plum and pluot cultivars according to their organoleptic characteristics. Postharvest Biol. Technol. 44(3): 271–276.
- **Das, B., N. Ahmed and P. Singh.** 2011. *Prunus* diversity-early and present development a review. Int. J. Biodiv. Conserv. **3(14)**: 721–734.
- Fanning, K.J., B. Topp, D. Russell, R. Stanleyd and M. Netzel. 2014. Japanese plums (*Prunus salicina* Lindl.) and phytochemicals breeding, horticultural practice, postharvest storage, processing and bioactivity. J. Sci. Food Agric. 94(11): 2137–2147.
- **Faust, M., B. Timon, D. Surányi, F. Nyujtó and T.M. Gradziel.** 2011. Origin and dissemination of *Prunus* crops: peach, cherry, apricot, plum and almond. ISHS, Belgium. 241pp.
- Ganji Moghaddam, E., S. Hossein Ava, S. Akhavan and S. Hosseini. 2011. Phenological and pomological characteristics of some plum (*Prunus* spp.) cultivars grown in Mashhad, Iran. Crop Breed. J. **1(2)**: 105–108.
- **Gharaghani, A., S. Solhjoo and N. Oraguzie.** 2017. A review of genetic resources of almonds and stone fruits (*Prunus spp.*) in Iran. Genet. Resour. Crop Evol. **64(3)**: 611–640.
- Glowacka, A., M. Sitarek, E. Rozparaa and M. Podwyszyńska. 2021. Pomological characteristics and ploidy levels of Japanese plum (*Prunus salicina* Lindl.) cultivars preserved in Poland. Plants. 10(5): 884.
- **Ham, H.** 2009. Apricot Breeding. In: Jain, S.M. and P.M. Priyadarshan (eds.), Breeding Plantation Tree Crops: Temperate Species. 3: 83–103. Springer, New York, USA.
- Hartmann, W. and M. Neumüller. 2009. Plum Breeding. In: Jain, S.M. and P.M. Priyadarshan (eds.), Breeding Plantation Tree Crops: Temperate Species. 6: 161–231. Springer, New York, USA.
- Ionica, M.E., N. Violeta, I. Trandafir, S. Cosmulescu and B. Mihai. 2013. Physical and chemical properties of some European plum cultivars (*Prunus domestica L.*). Not. Bot. Horti. Agrobot. Cluj Napoca. 41(2): 499–503.
- **Khadivi-Khub, A. and M. Barazandeh.** 2015. A morphometric study of autochthonous plum genotypes based on multivariate analysis. Erwerbs-Obstbau. **57(4)**: 185–194.
- **Khadivi-Khub, A. and Z. Khalili.** 2017. A breeding project: The selection of promising apricot (*Prunus armeniaca* L.) genotypes with late blooming time and high fruit quality. Sci. Hortic. **216**: 93–102.
- Khakzad, M., M. Zeinalabedini, J. Dejampour, B. Maleki, A. Imani, A. Soleymani and M. Mardi. 2013. Application of AFLP markers in genetic structure study of promising hybrids in *Prunus* genus. Mod. Genet. J. 8(3): 241–250. (in Persian)
- Kitzberger, C.S.G., C.M. da Silva, M.B. dos Santos Scholz, M.I.F. Ferreira, I. Metzger Bauchrowitz, J. Benedetti Eilert and J.S. Neto. 2017. Physicochemical and sensory characteristics of plums accesses (*Prunus salicina*). AIMS Agric. Food. 2(1): 101–112.
- Koskela, E., H. Kemp and M.C.A. van Dieren. 2010. Flowering and pollination studies with European plum (*Prunus domestica* L.) cultivars. Acta Hortic. **874**: 193–202.



- Kumar, D., S. Lal and N. Ahmed. 2015. Morphological and pomological diversity among apricot (*Prunus armeniaca*) genotypes grown in India. Indian J. Agric. Sci. 85(10): 1349–55.
- **Latimer**, G.W. 2016. Official methods of analysis of AOAC International, Rockville MD: AOAC International, USA.
- Liverani, A., D. Giovannini, N. Versari, S. Sirri and F. Brandi. 2010. Japanese and European plum cultivar evaluation in the Po valley of Italy: Yield and climate influence. Acta Hortic. 874: 327–336.
- Madalina, B., M. Madalina, P. Catita and S. Mihaela. 2015. Evaluation of some new plum cultivars for fresh consumption incorrelation with consumer preferences. Fruit Grow. Res. 31: 38–43.
- Maghlakelidze, E., Z. Bobokashvili and D. Maghradze. 2017. Biological and agronomical characteristics of local and introduced plum (*Prunus domestica* L.) cultivars in Georgia. Int. J. Hort. Sci. Technol. 4(2): 157–166.
- Martínez-Gómez, P., G.O. Sozzi, R. Sánchez-Pérez, M. Rubio and T.M. Gradziel. 2003. New approaches to *Prunus* tree crop breeding. J. Food Agric. Environ. 1(1): 52–63.
- Mellidou, I., K. Krommydas, I. Nianiou-Obeidat, G. Ouzounidou, A. Kalivas and I. Ganopoulos. 2020. Exploring morpho-physiological profiles of a collection of tomato (Solanum lycopersicum) germplasm using multivariate statistics. Plant Genet. Resour. 18(2): 88–97.
- Milošević, T. and N. Milošević. 2012. Phenotypic diversity of autochthonous European (*Prunus domestica* L.) and Damson (*Prunus insititia* L.) plum accessions based on multivariate analysis. Hortic. Sci. 39(1): 8–20.
- Milošević, T. and N. Milošević. 2018. Plum (*Prunus* spp.) Breeding. In: Al-Khayri, J. *et al.* (eds.), Advances in Plant Breeding Strategies: Fruits. 165–215. Springer Cham.
- Mirheidari, F., A. Khadivi, Y. Moradi and S. Paryan. 2020. The selection of superior plum (*Prunus domestica* L.) accessions based on morphological and pomological characterizations. Euphytica. 216: 87.
- Nisar, H., M. Ahmed, M. Anjum and S. Hussain. 2015. Genetic diversity in fruit nutritional composition, anthocyanins, phenolics and antioxidant capacity of plum (*Prunus domestica*) genotypes. Acta Sci. Pol. Hortorum Cultus. 14(1): 45–61.
- Okie, W.R. and J.F. Hancock. 2008. Plums. In: Hancock, J.F. (ed.), Temperate Fruit Crop Breeding. 337–358. Springer, Dordrecht.
- **Piagnani, M.C.,L. Castellari, P. Sgarbi and D. Bassi.** 2013. Fruit quality evaluation of diverse apricot cultivars. Asp. Appl. Biol. **119**: 139–144.
- Ruiz, D. and J. Egea. 2008. Analysis of the variability and correlations of floral biology factors affecting fruit set in apricot in a Mediterranean climate. Sci. Hortic. 115(2): 154–163
- Šebek, G. 2016. The phenological and pomological traits of autochthonous plum cultivars in the area of north Montenegro. Acta Sci. Pol. Hortorum Cultus. 15(4): 45–63.
- Sedaghathoor, S., R. Ansari, M.S. Allahyari and E. Nasiri. 2009. Comparison of morphological characteristics of some plum and prune cultivars of Iran. Sci. Res. Essays. 4(10): 992–996.

- Solomon, S.R. and S. Sawilowsky. 2009. Impact of rank-based normalizing transformations on the accuracy of test scores. J. Mod. Appl. Stat. Methods. 8(2): 448–462.
- Soltis, P.S. and D.E. Soltis. 2009. The role of hybridization in plant speciation. Annu. Rev. Plant Biol. 60(1): 561–588.
- Sosna, I. 2002. Growth and cropping of four plum cultivars on different rootstocks in south western Poland. J. Fruit Ornam. Plant Res. 10: 95–103.
- Szymajda, M., B. Napiórkowska, M. Korbin and E. Żurawicz. 2015. Studies on the interspecific crossing compatibility among three Prunus species and their hybrids. Hortic. Sci. 42(2): 70–82.
- UPOV (International Union for the Protection of New Varieties of Plants) 2010. Guidelines for the conduct of tests for distinctness, uniformity and stability, Japanese plum (*Prunus salicina* Lindl.). TG/84/4(proj.4). https://www.upov.int/edocs/mdocs/upov/en/tc/47/tg_84_4_proj_4.pdf.
- Vicente, A.R., G.A. Manganaris, L. Cisneros-Zevallos and C.H. Crisosto. 2011. Prunus. In: Terry, L.A. (ed.), Healthpromoting Properties of Fruits and Vegetables. 238–259. CABI.
- Vitanova, I., S. Dimkova and D. Ivanova. 2004. Vegetative and reproductive parameters of introduced plum cultivars. J. Fruit Ornam. Plant Res. 12(1): 257–262.
- Wang, Y., X. Chen, Y. Zhang and X. Chen. 2012. Antioxidant activities and major anthocyanins of myrobalan plum (*Prunus cerasifera* Ehrh.). Food Sci. 77(4): 388–393.
- Wani, A.A., S. Zargar, A. Malik, M. Kashtwari, M. Nazir, A. Khuroo, F. Ahmad and T. Dar. 2017. Assessment of variability in morphological characters of apricot germplasm of Kashmir, India. Sci. Hortic. 225: 630-637.
- Woldring, H. 2000. On the origin of plums: a study of sloe, damson, cherry plum, domestic plums and their intermediates forms. Palaeohistoria. 39/40: 535–562.
- Wolf, J., M. Göttingerová, J. Kaplan, T. Kiss, R. Venuta and T. Nečas. 2020. Determination of the pomological and nutritional properties of selected plum cultivars and minor fruit species. Hort. Sci. (Prague). 47(4): 181–193.
- Yaman, M. and A. Uzun. 2020. Evaluation of superior hybrid individuals with intra and interspecific hybridization breeding in apricot. Int. J. Fruit Sci. 20(Sup 3): 2045–2055.
- Yan, W. 2001. GGEbiplot A Windows application for graphical analysis of multienvironment trial data and other types of two-way data. Agron. J. 93(5): 1111–1118.
- Yan, W. and I. Rajcan. 2002. Biplot analysis of test sites and trait relations of soybean in Ontario. Crop Sci. 42(1): 11-20.
- Yan, W. and M.S. Kang. 2003. GGE biplot analysis: A graphical tool for breeders, geneticists, and agronomists. CRC Press, Boca Raton, USA. 288pp.
- Yilmaz, K.U., S. Paydaş Kargi and S. Kafkas. 2012. Morphological diversity of the Turkish apricot (*Prunus armeniaca* L.) germplasm in the Irano-Caucasian ecogeographical group. Turk. J. Agric. For. **36**: 688–694.
- **Zarifi, E. and R. Gharehsheikh Bayat.** 2018. Karyological study of apricot, cherry plum and a natural hybrid in the *Prunus* genus "TANASGOL" (*P. cerasifera* × *P.* spp.). Rostaniha. **19(1)**: 1–10. (in Persian)
- **Zhivondov**, A. 2010. Pomological studies of plum-apricot hybrids. Acta Hortic. **862**: 195–202.